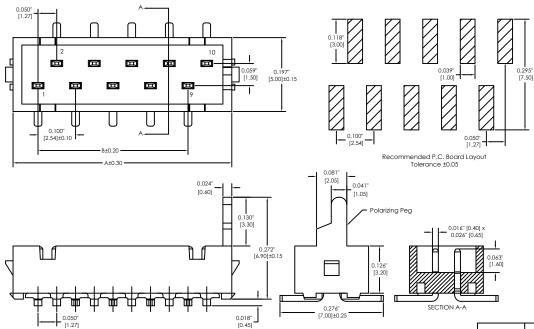
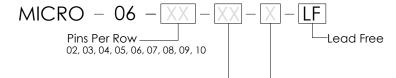
Major League Electronics .050" Staggered cl Male On Board Connector - Surface Mount



	Dimension			
Pins Per Row	А	В	Qt'y / Tube	Qt'y / T&R
2	7.20	2.54	71	500
3	9.74	5.08	54	500
4	12.28	7.62	44	500
5	14.82	10.16	37	500
6	17.36	12.70	31	500
7	19.90	15.24	28	500
8	22.44	17.78	25	500
9	24.98	20.32	22	500
10	27.52	22.86	20	500

Ordering Information



Electrical:

Specification

Rated Current: 1.0AMP
Contact Resistance: $20m\Omega$ max
Withstand Voltage: 500V AC/DC
Insulation Resistance: $1000M\Omega$ min

Operation Temperature: -40°C to +105°C

Material:

Contact Material: Phosphor Bronze Contact Plating: Sn Over Ni

Insulator Material: High Temperature Plastic PA46 (UL94V-0), Red

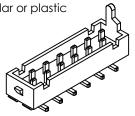
Packing Information

TB-P = Tube with Pick and Place Pad

TR-P = Tape and Reel with Pick and Place Pad

If left blank, packaging at MLE's discretion

Pad may be metal, mylar or plastic



Mates with: MICRO-01 (Board To Board), MICRO-02 (Board To Board),

Termination:

PCB

Products cut to specific sizes are uncancellable/nonreturnable

Parts are subject to change without notice

MICRO-06 SERIES

.050" Staggered cl Male On Board Connector Surface Mount Straight With Polarizing Peg 26 AUG 10 Scale

NTS

UNLESS OTHERWISE SPECIFIED DIMENSIONS IN INCHES [MM] TOLERANCES ARE:

ONE PLACE DECIMALS ±.100
TWO PLACE DECIMALS ±.010
THREE PLACE DECIMALS ±.005
FOUR PLACE DECIMALS ±.0020
ANGLES



4235 Earnings Way, New Albany, Indiana, 47150, USA 1-800-782-3486 (USA/Canada/Mexico)

-782-3486 (USA/Canada/Mexico) Tel: 812-944-7244 Fax: 812-944-7268

E-mail: mle@mlelectronics.com Web: www.mlelectronics.com Revision B

Sheet 1/2

Revisions

Revision B - (12th May 2011)

Amendment to part number for entire series, Total Pins has been changed to Pins Per Row.

Therefore MICRO-XX-**04** is now MICRO-XX-**02** (4 total pins now equals 2 pins per row in part number).

Was:

Total Pins 04, 06, 08, 10, 12, 14, 16, 18, 20

Now:

Pins Per Row 02, 03, 04, 05, 06, 07, 08, 09, 10

Products cut to specific sizes are uncancellable/nonreturnable

Parts are subject to change without notice

MICRO-06 SERIES

.050" Staggered cl Male On Board Connector Surface Mount Straight With Polarizing Peg

26 AUG 10

Scale NTS

UNLESS OTHERWISE SPECIFIED DIMENSIONS IN INCHES [MM] TOLERANCES ARE:

ONE PLACE DECIMALS ±.100
TWO PLACE DECIMALS ±.010
THREE PLACE DECIMALS ±.005
FOUR PLACE DECIMALS ±.0020
ANGLES



4235 Earnings Way, New Albany, Indiana, 47150, USA 1-800-782-3486 (USA/Canada/Mexico)

Tel: 812-944-7244 Fax: 812-944-7268

Sheet

2/2

Revision

E-mail: mle@mlelectronics.com
Web: www.mlelectronics.com